# NPN Epitaxial Silicon Transistor

# KSC1845

### Features

- Audio Frequency Low-Noise Amplifier
- Complement to KSA992
- This is a Pb–Free Device

### **MAXIMUM RATINGS** (Values are at $T_A = 25^{\circ}C$ unless otherwise noted.)

Symbol	Parameter	Value	Unit
V <sub>CBO</sub>	Collector-Base Voltage	120	V
V <sub>CEO</sub>	Collector-Emitter Voltage	120	V
V <sub>EBO</sub>	Emitter-Base Voltage	5	V
Ι <sub>C</sub>	Collector Current	50	mA
Ι <sub>Β</sub>	Base Current	10	mA
TJ	Junction Temperature	150	°C
T <sub>STG</sub>	Storage Temperature	–55 to 150	°C

Stresses exceeding those listed in the Maximum Ratings table may damage the device. If any of these limits are exceeded, device functionality should not be assumed, damage may occur and reliability may be affected.

**THERMAL CHARACTERISTICS** (Values are at  $T_A = 25^{\circ}C$  unless otherwise noted.) (Note 1)

Symbol	Parameter	Value	Unit
PD	Power Dissipation	500	mW
	Derate Above 25°C	4	mW/°C
$R_{ hetaJA}$	Thermal Resistance, Junction-to-Ambient	250	°C/W

1. PCB size: FR-4, 76 mm x 114 mm x 1.57 mm (3.0 inch x 4.5 inch x 0.062 inch) with minimum land pattern size.

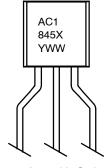


# **ON Semiconductor®**

www.onsemi.com



### MARKING DIAGRAM



### **ORDERING INFORMATION**

Device	Package	Shipping
KSC1845FTA	TO–92 3L (Pb–Free)	2000 / Fan-Fold

# KSC1845

Symbol	Parameter	Conditions	Min	Тур	Max	Unit
$BV_{CBO}$	Collector-Base Breakdown Voltage	I <sub>C</sub> = 100 μA, I <sub>A</sub> = 0	120	-	-	V
BV <sub>CEO</sub>	Collector-Emitter Breakdown Voltage	I <sub>C</sub> = 1 mA, I <sub>B</sub> = 0	120	-	-	V
$BV_{EBO}$	Emitter-Base Breakdown Voltage	I <sub>E</sub> = 100 μA, I <sub>C</sub> = 0	5	-	-	V
I <sub>CBO</sub>	Collector Cut-Off Current	V <sub>CB</sub> = 120 V, I <sub>E</sub> = 0	-	-	50	nA
I <sub>EBO</sub>	Emitter Cut-Off Current	$V_{EB} = 5 V, I_{C} = 0$	-	-	50	nA
h <sub>FE1</sub>	DC Current Gain	$V_{CE} = 6 \text{ V}, \text{ I}_{C} = 0.1 \text{ mA}$	150	580	-	
h <sub>FE2</sub>		$V_{CE} = 6 V, I_{C} = 1 mA$	200	600	1200	
V <sub>BE</sub> (on)	Base-Emitter On Voltage	$V_{CE}$ = 6 V, $I_C$ = 1 mA	0.55	0.59	0.65	V
V <sub>CE</sub> (sat)	Collector-Emitter Saturation Voltage	I <sub>C</sub> = 10 mA, I <sub>B</sub> = 1 mA	-	0.07	0.30	V
f <sub>T</sub>	Current Gain Bandwidth Product	V <sub>CE</sub> = 6 V, I <sub>C</sub> = 1 mA	50	100	-	MHz
C <sub>ob</sub>	Output Capacitance	V <sub>CB</sub> = 30 V, I <sub>E</sub> = 0, f = 1 MHz	-	1.6	2.5	pF
NF	Noise Figure	$\label{eq:Vce} \begin{array}{l} V_{CE} = -5 \ \text{V}, \ \text{I}_{C} = -1.0 \ \text{mA}, \\ R_{S} = 100 \ \text{k}\Omega, \ \text{f} = 1 \ \text{kHz} \end{array}$	-	7	_	dB

# **ELECTRICAL CHARACTERISTICS** (Values are at $T_A = 25^{\circ}C$ unless otherwise noted.)

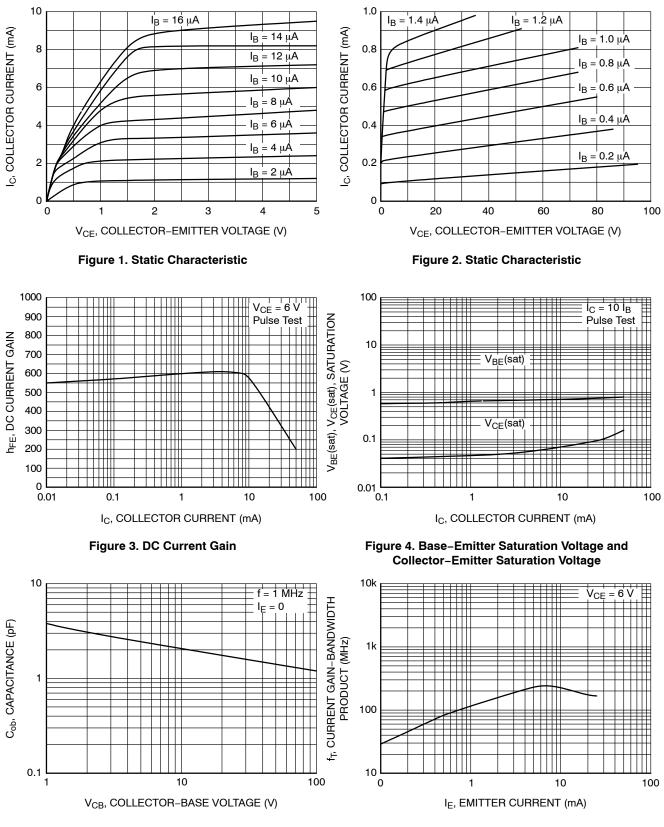
Product parametric performance is indicated in the Electrical Characteristics for the listed test conditions, unless otherwise noted. Product performance may not be indicated by the Electrical Characteristics if operated under different conditions.

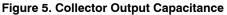
## h<sub>FE</sub> CLASSIFICATION

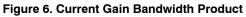
Classification	Р	F	E	U
h <sub>FE2</sub>	200~400	300~600	400~800	600~1200

## KSC1845

### **TYPICAL PERFORMANCE CHARACTERISTICS**







## KSC1845

# TYPICAL PERFORMANCE CHARACTERISTICS (Continued)

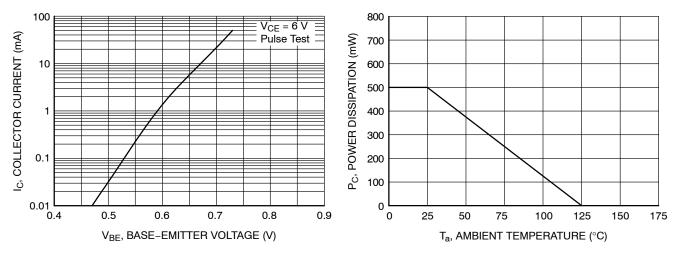
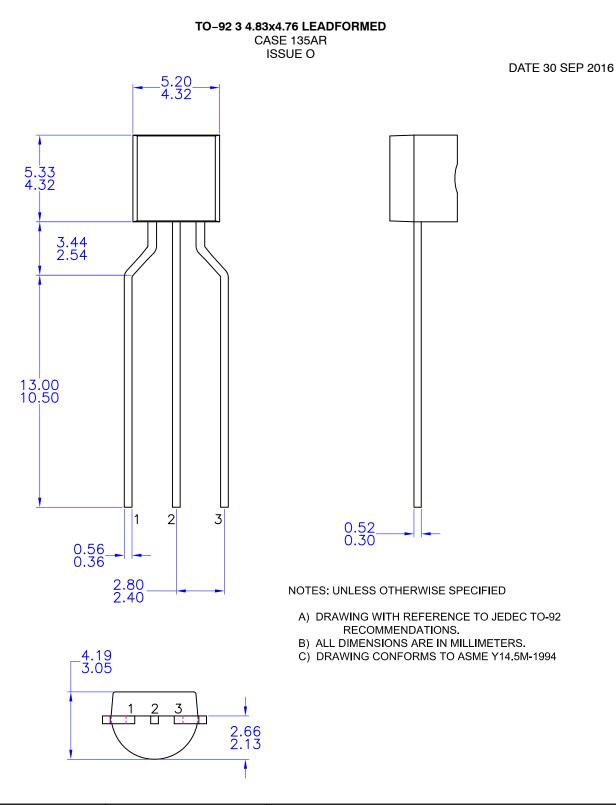


Figure 7. Collector Current vs. Base-Emitter Voltage







DOCUMENT NUMBER:	98AON13879G Electronic versions are uncontrolled except when accessed directly from the Document Repository. Printed versions are uncontrolled except when stamped "CONTROLLED COPY" in red.				
DESCRIPTION:	TO-92 3 4.83X4.76 LEADFORMED		PAGE 1 OF 1		
ON Semiconductor and M are trademarks of Semiconductor Components Industries. LLC dba ON Semiconductor or its subsidiaries in the United States and/or other countries.					

ON Semiconductor and ware trademarks of Semiconductor Components Industries, LLC dba ON Semiconductor or its subsidiaries in the United States and/or other countries. ON Semiconductor reserves the right to make changes without further notice to any products herein. ON Semiconductor makes no warranty, representation or guarantee regarding the suitability of its products for any particular purpose, nor does ON Semiconductor assume any liability arising out of the application or use of any product or circuit, and specifically disclaims any and all liability, including without limitation special, consequential or incidental damages. ON Semiconductor does not convey any license under its patent rights nor the rights of others.

onsemi, ONSEMI, and other names, marks, and brands are registered and/or common law trademarks of Semiconductor Components Industries, LLC dba "onsemi" or its affiliates and/or subsidiaries in the United States and/or other countries. onsemi owns the rights to a number of patents, trademarks, copyrights, trade secrets, and other intellectual property. A listing of onsemi's product/patent coverage may be accessed at <u>www.onsemi.com/site/pdf/Patent-Marking.pdf</u>. onsemi reserves the right to make changes at any time to any products or information herein, without notice. The information herein is provided "as-is" and onsemi makes no warranty, representation or guarantee regarding the accuracy of the information, product features, availability, functionality, or suitability of its products for any particular purpose, nor does onsemi assume any liability arising out of the application or use of any product or circuit, and specifically disclaims any and all liability, including without limitation special, consequential or indental damages. Buyer is responsible for its products and applications using onsemi products, including compliance with all laws, regulations and safety requirements or standards, regardless of any support or applications information provided by onsemi. "Typical" parameters which may be provided in onsemi data sheets and/or specifications can and do vary in different applications and actual performance may vary over time. All operating parameters, including "Typicals" must be validated for each customer application by customer's technical experts. onsemi does not convey any license under any of its intellectual property rights nor the rights of others. onsemi products are not designed, intended, or authorized for use as a critical component in life support systems or any FDA Class 3 medical devices or medical devices with a same or similar classification. Buyer shall indemnify and hold onsemi and its officers, employees, subsidiaries, affiliates, and distributors harmless against all claims, costs,

#### ADDITIONAL INFORMATION

TECHNICAL PUBLICATIONS:

Technical Library: www.onsemi.com/design/resources/technical-documentation onsemi Website: www.onsemi.com

ONLINE SUPPORT: <u>www.onsemi.com/support</u> For additional information, please contact your local Sales Representative at <u>www.onsemi.com/support/sales</u>