

# APBL3025YSGC-F01

# 3.0 x 2.5 mm Surface Mount LED Lamp



## DESCRIPTIONS

- · The Yellow source color devices are made with Gallium Arsenide Phosphide on Gallium Phosphide Yellow Light Emitting Diode
- The Super Bright Green source color devices are made with Gallium Phosphide Green Light Emitting Diode

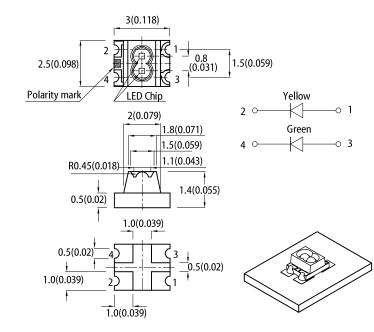
#### **FEATURES**

- 3.0 mm x 2.5 mm SMD LED, 1.4 mm thickness
- Low power consumption
- · Wide viewing angle
- · Ideal for backlight and indicator
- Inner lens type
- Package: 2000 pcs / reel
- Moisture sensitivity level: 3
- RoHS compliant

### **APPLICATIONS**

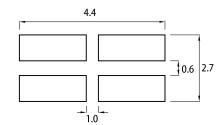
- Backlight
- Status indicator
- · Home and smart appliances
- Wearable and portable devices
- · Healthcare applications

## PACKAGE DIMENSIONS



#### **RECOMMENDED SOLDERING PATTERN**

(units : mm; tolerance :  $\pm 0.1$ )



Notes

All dimensions are in millimeters (inches).
Tolerance is ±0.2(0.008") unless otherwise noted.
The specifications, characteristics and technical data described in the datasheet are subject to

change without prior notice. 4. The device has a single mounting surface. The device must be mounted according to the specifications.

#### SELECTION GUIDE

Part Number	Emitting Color (Material)	Lens Type	lv (mcd) @ 20mA <sup>[2]</sup>		Viewing Angle <sup>[1]</sup>	
			Min.	Тур.	201/2	
APBL3025YSGC-F01	Yellow (GaAsP/GaP)	Water Clear	5	15	70°	
	Super Bright Green (GaP)		12	20	70°	

Notes

1. 61/2 is the angle from optical centerline where the luminous intensity is 1/2 of the optical peak value.
2. Luminous intensity / luminous flux: +/-15%.
3. Luminous intensity value is traceable to CIE127-2007 standards.

# **Kingbright**

## ELECTRICAL / OPTICAL CHARACTERISTICS at T<sub>A</sub>=25°C

Parameter	Symbol	Emitting Color	Value		Unit
			Тур.	Max.	
Wavelength at Peak Emission $I_F$ = 20mA	$\lambda_{peak}$	Yellow Super Bright Green	590 565	-	nm
Dominant Wavelength I <sub>F</sub> = 20mA	$\lambda_{dom}$ <sup>[1]</sup>	Yellow Super Bright Green	588 568	-	nm
Spectral Bandwidth at 50% Φ REL MAX I <sub>F</sub> = 20mA	Δλ	Yellow Super Bright Green	35 30	-	nm
Capacitance	С	Yellow Super Bright Green	20 15	-	pF
Forward Voltage $I_F$ = 20mA	V <sub>F</sub> <sup>[2]</sup>	Yellow Super Bright Green	2.1 2.2	2.5 2.5	V
Reverse Current ( $V_R$ = 5V)	I <sub>R</sub>	Yellow Super Bright Green	-	10 10	μΑ

Notes:

Notes.
1. The dominant wavelength (λd) above is the setup value of the sorting machine. (Tolerance λd : ±1nm.)
2. Forward voltage: ±0.1V.
3. Wavelength value is traceable to CIE127-2007 standards.
4. Excess driving current and / or operating temperature higher than recommended conditions may result in severe light degradation or premature failure.

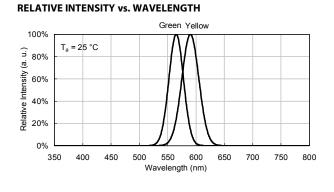
Parameter	Symbol	Va	Unit		
		Yellow	Super Bright Green		
Power Dissipation	P <sub>D</sub>	75	62.5	mW	
Reverse Voltage	V <sub>R</sub>	5	5	V	
Junction Temperature	TJ	110	110	°C	
Operating Temperature	T <sub>op</sub>	-40 T	°C		
Storage Temperature	T <sub>stg</sub>	-40 T	°C		
DC Forward Current	I <sub>F</sub>	30	25	mA	
Peak Forward Current	I <sub>FM</sub> <sup>[1]</sup>	140	140	mA	
Electrostatic Discharge Threshold (HBM)	-	8000	8000	V	

### ABSOLUTE MAXIMUM RATINGS at T<sub>A</sub>=25°C

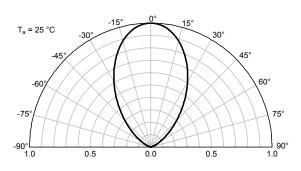
Notes: 1. 1/10 Duty Cycle, 0.1ms Pulse Width. 2. Relative humidity levels maintained between 40% and 60% in production area are recommended to avoid the build-up of static electricity – Ref JEDEC/JESD625-A and JEDEC/J-STD-033.

# **Kingbright**

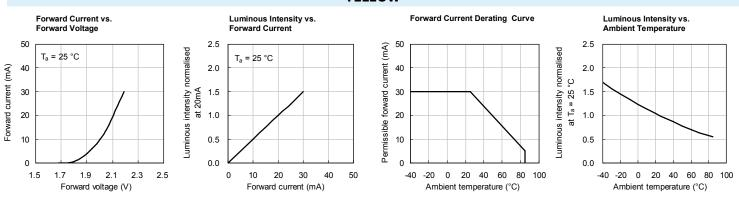
### **TECHNICAL DATA**

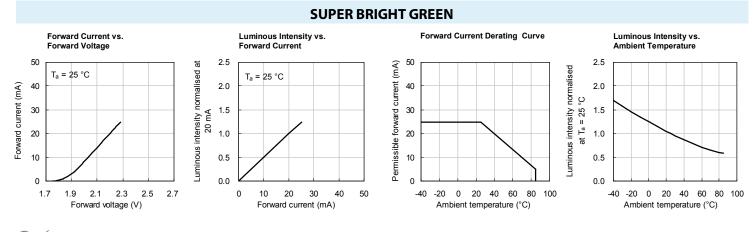


#### SPATIAL DISTRIBUTION



YELLOW





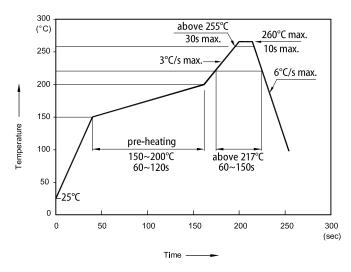
Spec No: DSAF1336 / 1203000946 Rev No: V.10B Date: 06/22/2019 @

# **Kingbright**

# APBL3025YSGC-F01

#### **TECHNICAL DATA**

#### **REFLOW SOLDERING PROFILE for LEAD-FREE SMD PROCESS**

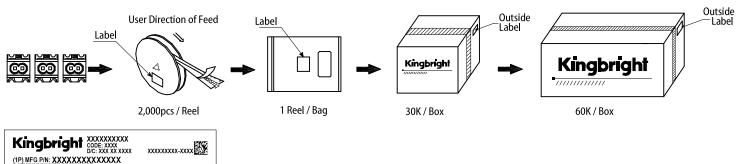


#### Notes

Don't cause stress to the LEDs while it is exposed to high temperature.
The maximum number of reflow soldering passes is 2 times.
Reflow soldering is recommended. Other soldering methods are not recommended as they might

cause damage to the product.

#### **PACKING & LABEL SPECIFICATIONS**



#### **PRECAUTIONARY NOTES**

E: XXXX

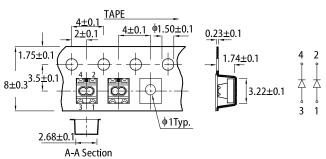
4L) COO: CN

(SP)XXXXXXXXXXX

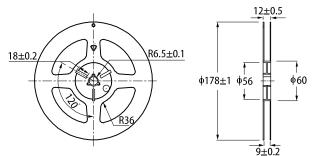
- The information included in this document reflects representative usage scenarios and is intended for technical reference only.
- 2 The part number, type, and specifications mentioned in this document are subject to future change and improvement without notice. Before production usage customer should refer to the latest datasheet for the updated specifications. When using the products referenced in this document, please make sure the product is being operated within the environmental and electrical limits specified in the datasheet. If
- 3.
- toustomer usage exceeds the specified limits. Kingbright will not be responsible for any subsequent issues. The information in this document applies to typical usage in consumer electronics applications. If customer's application has special reliability requirements or have life-threatening liabilities, such as automotive or medical usage, please consult with Kingbright representative for further assistance. 4 5
- The contents and information of this document may not be reproduced or re-transmitted without permission by Kingbright

1

#### TAPE SPECIFICATIONS (units:mm)



#### REEL DIMENSION (units:mm)



<sup>6.</sup> All design applications should refer to Kingbright application notes available at https://www.KingbrightUSA.com/ApplicationNotes